

# Year 5: Autumn 1

Online Safety



#### Prior Learning – Online Safety Year 4

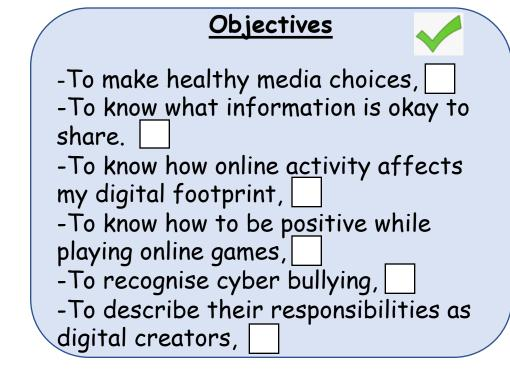
#### <u>Key Learning</u>

Being safe online means individuals are protecting themselves and others from online harms and risks which may jeopardise their personal information, lead to unsafe communications or even effect their mental health and wellbeing.




#### Vocabulary

- Media,
- Private information,
- ion.
- Digital footprint,
- Media,
- Cyber bullying,
- Digital citizen,
- Plagiarism,







## Year 5: Autumn 2

# Coding and Programming

Prior Learning – Coding and Programming Year 4

#### Key Learning

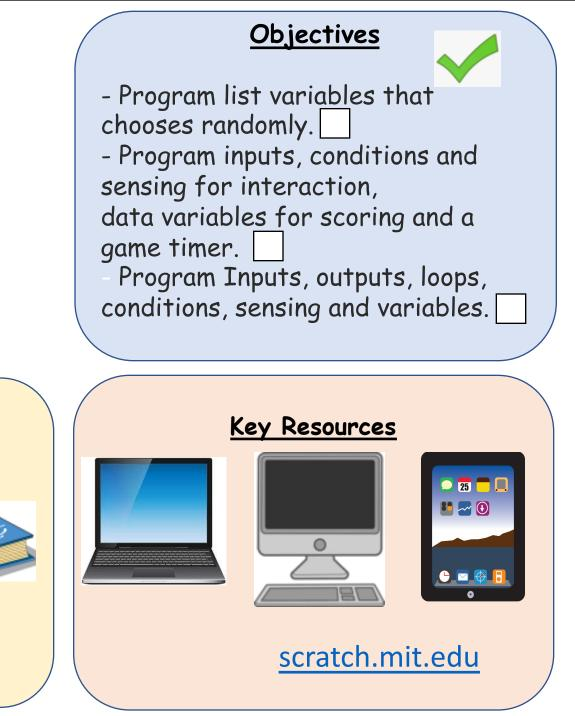
The Scratch is one of the most popular platforms in education to teach programming. The activities consolidate the skills covered in the previous year groups. Pupils will gain independence in their coding skills by programming a list of variables, program audio outputs and inputs and using inputs, outputs, loops, conditions, sensing and variables.






#### Vocabulary

- Variables,
- Input,
- Output,
- Algorithm,
- Debug,
- Conditions,
- Sensing,





Year 5: Spring 1 Programming with Sphero

\_

-

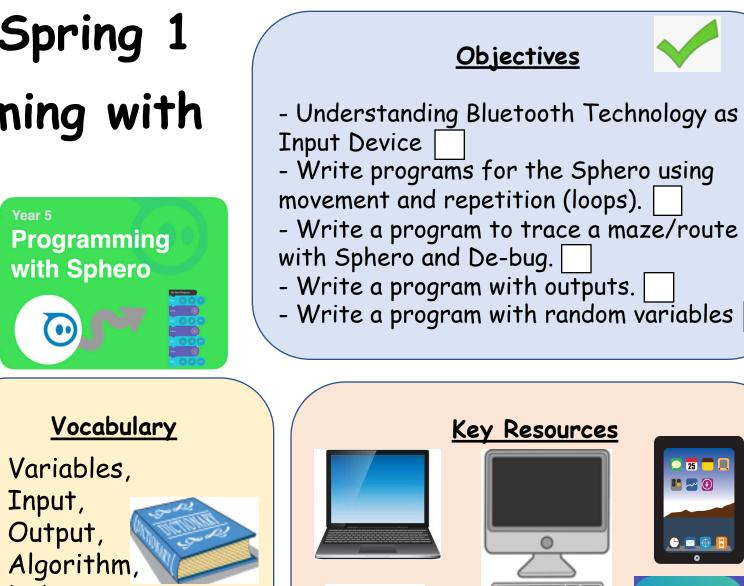
Year 5

**Prior Learning – Coding and Programming Year 5** 

#### Key Learning


Pupils write programs to control physical devices to make connection between digital and physical objects. Sphero is a bluetooth wireless ball that can be programmed from an iPad device using various different apps.





edu

- Debug, \_
- Conditions,
- Sensing,



# Year 5: Spring 2 Create an Ebook

**Prior Learning – Ebooks Year 4** 

#### Key Learning

I will learn to make an Ebook using a range of different content and tools and bring these skills together in a final book. I can also create ebooks to share my learning in many different ways and communicate my knowledge confidently. I will build on prior knowledge

to develop new skills.



: Spring 2	<u>Objectives</u>
an Ebook	<ul> <li>Add page colour and style,</li> <li>Add position and format text on different pages,</li> <li>Add and position images from camera/web,</li> </ul>
Year 5 Ebook Creation	add audio, - Add hyperlinks to text and images, add and format shapes, - Use hyperlinks for navigation, - Add audio to pages, - To ebbed content such as maps /Youtube videos.
Vocabulary	Key Resources
<ul> <li>Page,</li> <li>Style,</li> <li>Position,</li> <li>Format,</li> <li>Images,</li> <li>Audio,</li> </ul>	
- Hyperlinks,	bookcreator.com



## Year 5: Summer 1 Data Handling

- Paste,

- Text,

- Image,

- Format,

- Mouse,

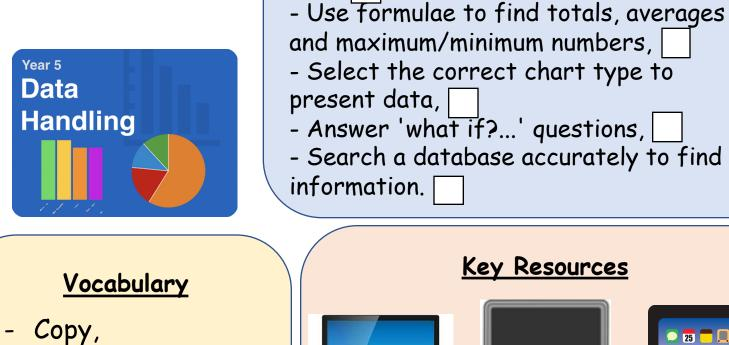
- Keyboard,

**Prior Learning – Data Handling Year 4** 

#### Key Learning

Data Handling are skills that should be performed regularly within different subjects. Pupils will learn to data handling using excel. The activities will consolidate the skills learnt in previous year groups and also introduces new ones such as using formulae and searching a database.






cells,



**Objectives** 

resize multiple cell widths and copy/paste

- Select and use non-adjacent cells plus



## Year 5: Summer 2 App Design

**Prior Learning – Document Editing Y3** 

#### Key Learning

Pupils will use different graphical design and presentation skills in the popular software of PowerPoint to design their own app. Pupils will learn how an app works through navigation and usability.





Vocabulary

- Арр,
- Slide,
- Background,
- Icons,
- Hyperlinks,

